



1 Overview

ME series stroke switch is used in AC 50Hz circuit with a rated voltage up to 380V or a DC voltage up to 220V and with a current 5A for automatic control of the machine machinery and for moving mechanism action limit and program control.

2 Type Designation

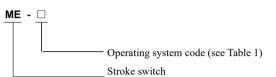


	Table 1		
Operating system code	Operating method		
8104	Roller rotary arm		
8107	Adjustable rotary rod		
8108	Adjustable roller rotary rod		
8111	Direct-pressure plunger type		
8112	Direct-pressure plunger lateral wheel		
8122	Direct-pressure plunger vertical wheel		
8166	Universal spring soft rod(Plastic head)		
8169	Universal spring soft rod(Steel wire head)		
9101	Universal spring soft rod(Metal head)		

3 Technical Parameters

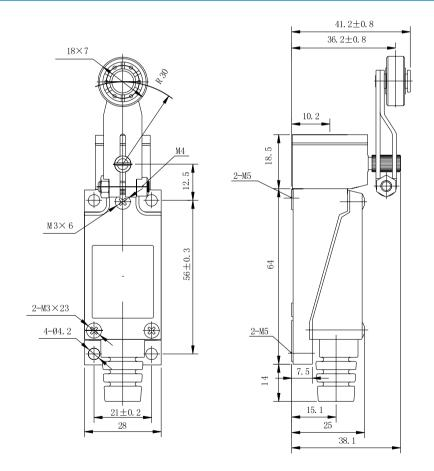
- 3.1 Rated insulation voltage Ui: 380V
- 3.2 Resistive current Ith: 5A
- 3.3 Rated working voltage Ue: AC 380V, DC 220V.
- 3.4 Rated working current Ie: AC 0.8A, DC 0.16A.
- 3.5 Rated control capacity: AC300VA, DC20W.
- 3.6 Operating parameters see Table.

Model	Operating method	Action travel	Full travel	Operating force
ME-8104	Roller rotary arm			≤6N
ME-8107	Adjustable rotary rod	≤20°	≥75 °	≤(3.4~ 8)N
ME-8108	Adjustable roller rotary rod			≤(2~8)N
ME-8111	Direct-pressure plunger type			
ME-8112	Direct-pressure plunger lateral wheel	≤1.5mm	≥4mm	≤9N
ME-8122	Direct-pressure plunger vertical wheel	t-pressure plunger vertical wheel		
ME-8166		≤30mm	-	≤0.9N
ME-8169	Universal spring soft rod			
ME-9101				

4 Operating Conditions

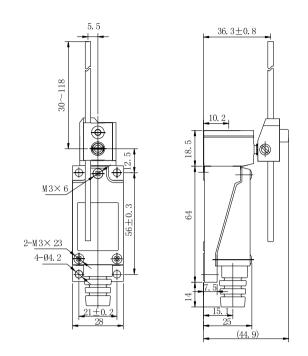
- 4.1 Ambient temperature: -5°C~+40°C.
- 4.2 Altitude: Not exceed 2,000 meters.
- 4.3 Atmospheric conditions: The relative humidity does not exceed 50% when the ambient temperature is +40°C; higher relative humidity is allowed at a lower temperature. The mean maximum relative humidity of the wettest month is 90%, and the mean month minimum temperature of this month is +25°C, and condensation on the product surface due to temperature changes shall be considered.
- 4.4 Pollution degree: 2.
- 4.5 Installed at a place where there is no obvious shaking, impact or vibration.
- 4.6 Install before or after the plate, fixed with screws, and mounted at any angle.

5 Outline and Installation Dimensions

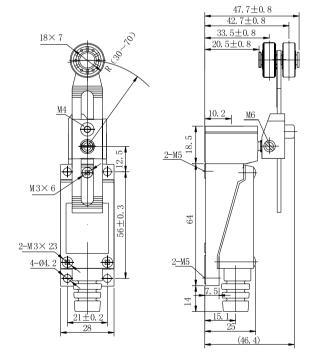


ME-8104

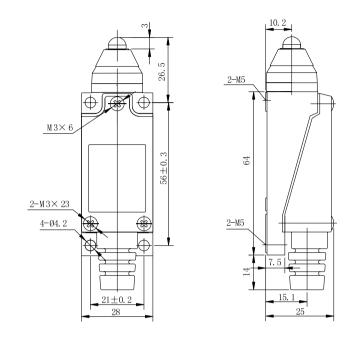




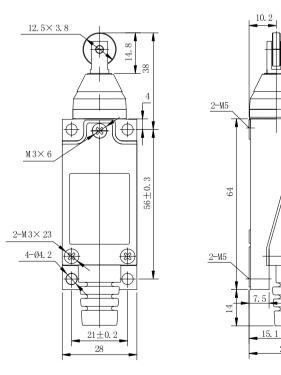
ME-8107



ME-8108



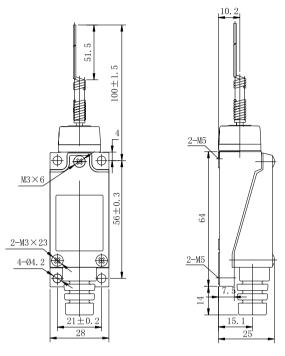
ME-8111



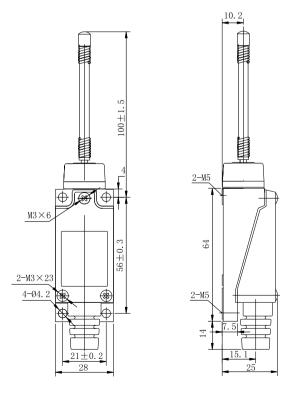
ME-8112

25

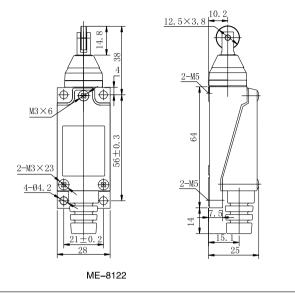


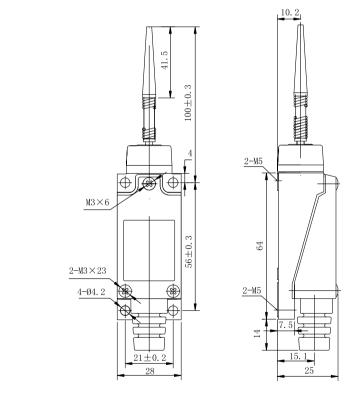


ME-8169



ME-9101





ME-8166

6 Ordering Notice

Please specify the following items when ordering the product from our company: a.Product model and name